### **Peering Arithmetic**

Alexander Azimov <aa@highloadlab.com> Highload Lab

#### Plan

• What is P2P?

Opportunity to decrease costs for AS

Who are interested in P2P?

ASes with difference in Customer Core

• When to P2P?

Money, money...

From theory to practice

#### Main features

- Keeps traffic local to region;
- 2. Decreases latency;
- 3. Decreases costs for transit networks.

#### Plan

What is P2P?

Opportunity to decrease costs for AS.

Who are interested in P2P?

ASes with difference in Customer Core

• When to P2P?

Money, money...

From theory to practice

#### Who are interested in P2P?



Most common answer:

"ASes with similar size!"

But what is **size**?

### AS Size

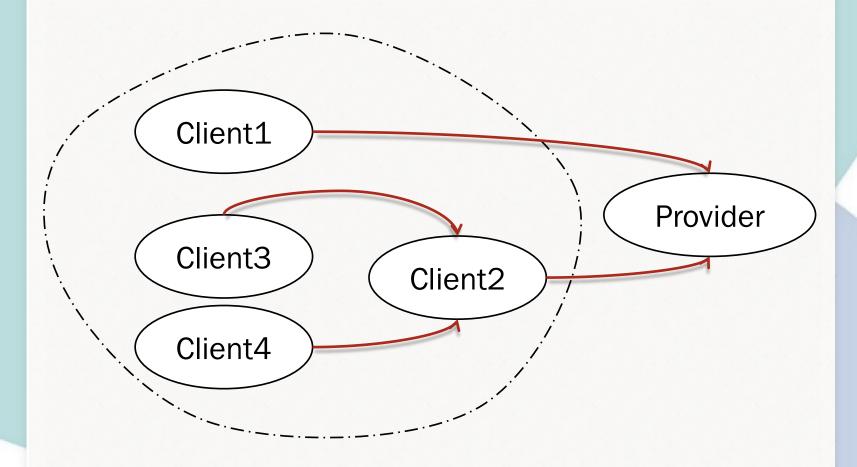
- 1. Channels?
- 2. Prefixes?
- 3. Connections?
- 4. Traffic?

## AS Size



Or parrots?

### AS Size = Customer Core

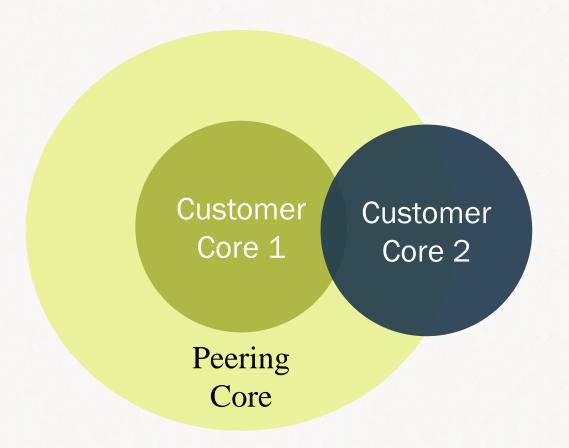


#### Difference

**Customer Core 1** Provider1 Provider2 **Customer Core 2** 

Greater difference in Customer Core – better P2P

# P2P Graphics



#### Plan

What is P2P?

Opportunity to decrease costs for AS.

Who are interested in P2P?

ASes with difference in Customer Core.

When to P2P?

Money, money...

From theory to practice

## When to peer?

$$N = c2p + p2p + p2c$$

$$M_1 \times \frac{c2p}{N} - M_2 \times \frac{N - c2p - p2p}{N}$$

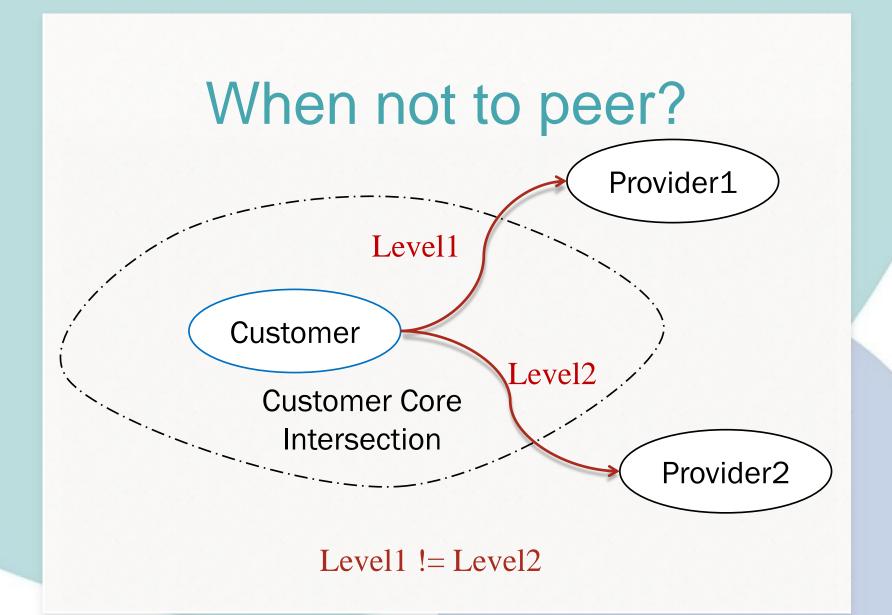
Peering could result in reduction of costs.

## When not to peer?

$$N = c2p + p2p + p2c$$

$$M_1 \times \frac{c2p}{N} - M_2 \times \frac{N - c2p - p2p}{N}$$

Peering could result in decrease in profit.



#### P2P arithmetic

$$N = c2p + p2p + p2c$$

 $\triangle = level(provider_1) < level(provider_2)$  $\triangle = level(provider_1) > level(provider_2)$ 

$$M_1 \times \frac{c2p + \triangle - \triangle}{N} - M_2 \times \frac{N - c2p - p2p}{N}$$

#### Plan

What is P2P?

Opportunity to decrease costs for AS.

• Who are interested in P2P?

ASes with difference in Customer Core.

When to P2P?

When it gives profit. Could be predicted.

From theory to practice.

## Regional ASes


Russia	Ukraine	CIS		
12389	9002	9002		
20485	8359	20485		
8359	21219	8359		
9002	20485	12389		
3216	3255	3216		
31133	35320	31133		

Ordered by size (customer core).

# Peering 01.06.2013

	9002	20485	8359	12389	3216	31133
9002	X					
20485		X	p2p	p2p		p2p
8359		p2p	X	p2p	p2p	p2p
12389		p2p	p2p	X	p2p	p2p
3216			p2p	p2p	X	p2p
31133		p2p	p2p	p2p	р2р	X

# Suspicious?



# P2P prediction

	9002	20485	8359	12389	3216	31133
9002	X	8%	8%	0%	0%	12%
20485	2%	X	p2p	P2p	3%	p2p
8359	-1%	p2p	X	P2p	p2p	p2p
12389	3%	p2p	p2p	X	p2p	p2p
3216	14%	8%	p2p	p2p	X	p2p
31133	0%	p2p	p2p	p2p	p2p	X

#### Summer Diff

22.06.2013

9002 (+0%) P2P 12389 (+3%)

# Peering 01.09.2013

	9002	20485	8359	12389	3216	31133
9002	X			p2p		
20485		Х	р2р	p2p		р2р
8359		p2p	Х	p2p	p2p	p2p
12389	p2p	p2p	p2p	Х	p2p	p2p
3216			p2p	p2p	Х	p2p
31133		p2p	p2p	p2p	p2p	Х

### No P2P Prediction

	9002	20485	8359	12389	3216	31133
9002	X			0%		
20485		X	-16%	-3%		-5%
8359		-4%	X	4%	2%	0%
12389	-3%	-5%	-3%	X	1%	-2%
3216			-19%	-15%	X	-5%
31133		-4%	-2%	-5%	-1%	X

#### Results

- P2P relations could be ineffective or even harmful for AS.
- 2. The result could be predicted. There is no magic.
- P2P must be ordered only by economic means. No politics. Otherwise only regulation.

## **Qrator Radar**

radar.qrator.net